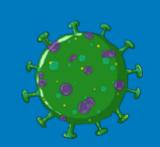




## RESPONSE AND CONTAINMENT MEASURES

TRAINING OF ANM, ASHA, AWW



### WHAT ARE WE GOING TO LEARN?

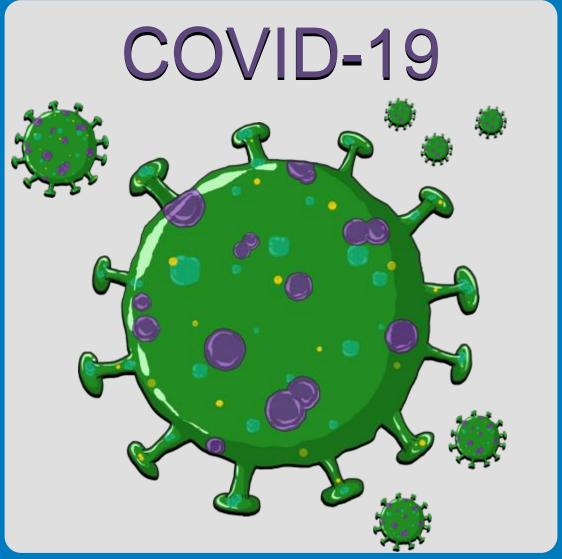


ROLE OF THE FLW
This session talks about
the role that each of the
frontline worker plays
and what she needs to
understand about
COVID-19



INFORMATION TO THE COMMUNITY

This section talks about the information and knowledge that the FLW will give to the community on Handwashing, Cough hygiene, Social distancing and HRG



6 PERSONAL SAFETY
Frontline workers will work
to reach out the message
to thousands of directly or
indirectly affected
community members.
However they also need to



5 SUPPORTIVE PUBLIC
HEALTH SERVICES:
COMMUNITY & HH
What is the role that
community networks play in
addressing COVID in the
community, what are the
services required: home care,
home quarantine in urban

and rural areas

personal safety

take care of their own





COMMUNITY

SURVEILLANCE
Session discusses the contact tracing protocol, how to identify the contact, what are the guidelines for supporting people who are suspected, symptomatic or asymptomatic cases



STIGMA & DISCRMINATION
This session deals with the myths and misconceptions around Coronavirus and many fears that result in stigmatising behaviours at various level.
What is the role of the FLW and what can she do













## SESSION 1

Communication for Response and Containment Measures







### ROLE OF ANM, ASHA & AWW

## HEALTH - ANM UNDER GUIDANCE OF DSO/MO

- Provide information
  - (a) Preventive and control measures including social distancing during the phases of the COVID outbreak
  - (b) Addressing myths and misconceptions;
- Support DSO on
  - (a) Contact tracing as per SOPs
- (b) Link public health (home quarantine, home care, and supportive services for HRG and probable cases) in urban and rural areas &
- (c) Psychosocial care and discrimination stigma and discrimination.
- Reporting and feedback across different phases of COVID-19 pandemic (no cases, imported/sporadic cases, clusters and community wide transmission)
- Personal Safety and Precautions
- Supervision of effective usage COVID-19 IEC materials

## HEALTH-ASHA, CHV(IN URBAN AREAS) AND ICDS –AWW, UNDER GUIDANCE OF ASHA FACILITATOR & CDPO

- Community awareness through inter-personal communication

   (a) Uptake of preventive and control measures including social distancing
  - (b) Addressing myths and misconceptions;
- Support ANM/Supervisor in house to house surveillance including
  - (a) Identification of HRG and probable cases
  - (b) Ensure uptake of medical services in urban and rural areas and
  - (c) Psychosocial care, stigma and discrimination
- Reporting and feedback across different phases of COVID-19 pandemic (no cases, imported/sporadic cases, clusters and community wide transmission)
- Personal Safety and Precautions
- Use of COVID 19 IEC materials







### LET US UNDERSTAND ABOUT COVID-19

COVID-19 IS CORONAVIRUS DISEASE-2019





IT IS CAUSED BY A
CORONAVIRUS
NAMED AS SARS-CoV-2

## WHAT ARE THE COMMON SYMPTOMS OF COVID-19







THE SYMPTOMS OF COVID-19
ARE FEVER, COUGH, AND
DIFFICULTY IN BREATHING

IF YOU HAVE THESE AND YOU ARE A CONTACT OF
A LABORATORY CONFIRMED POSITIVE CASE
IMMEDIATELY CALL THE STATE HELPLINE
NUMBER OR MINISTRY OF HEALTH & FAMILY
WELFARE, GOVERNMENT OF INDIA 24X7 HELPLINE
011-2397 8046, 1075 OR YOUR ASHA/ANM.







## SESSION 2

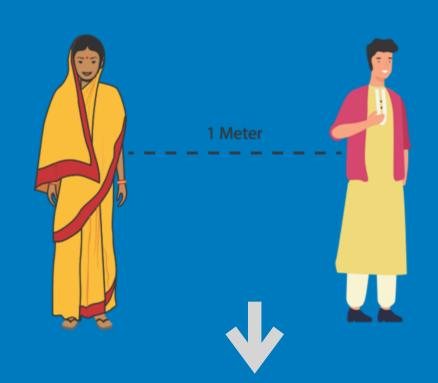
PREVENTION: SAFE PRACTICES IN THE COMMUNITY



HAND HYGIENE



RESPIRATORY HYGIENE



SOCIAL DISTANCING



HIGH RISK GROUP

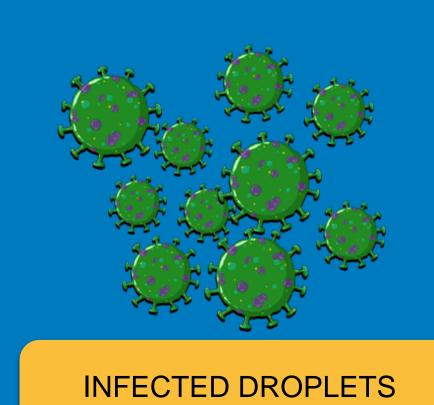






### MODES OF TRANSMISSION









AND WHEN TOUCH

ANY SURFACE OR PERSON

VIRUS TRANSFERRED!!





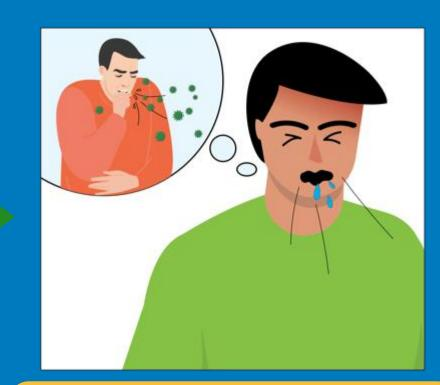




**INFECTED DROPLETS** 



INFECTED DROPLETS
GET ON YOUR HAND



VIRUS TRANSFERRED!!








#### HAND HYGIENE

#### PREVENTION - WHAT TO DO?

Hand hygiene is a way of cleaning one's hands that substantially reduces potential pathogens (harmful germs) on the hands. Hand hygiene procedures include hand washing with soap and water for at least 40 secs or use of 70% alcoholbased hand rubs

- WASH YOUR HANDS OFTEN WITH SOAP AND WATER FOR 40 SECONDS ESPECIALLY AFTER YOU HAVE BEEN IN A PUBLIC PLACE, OR AFTER BLOWING YOUR NOSE, COUGHING, OR SNEEZING.
- USE A HAND SANITISER (AT LEAST 70% ALCOHOL BASED) IF SOAP AND WATER NOT AVAILABLE COVER ALL SURFACES OF YOUR HANDS AND RUB THEM TOGETHER UNTIL THEY FEEL DRY.



DO NOT

- TOUCH YOUR EYES, NOSE, AND MOUTH WITH UNWASHED HANDS.
- TOUCH SURFACES LIKE DOOR KNOBS AND DOOR BELLS, ELEVATOR BUTTONS, HANDRAILS, SUPPORT HANDLES, CHAIR BACKS, ATM SURFACES, MOBILES, JEEP HANDLES ETC









#### PREVENTION: RESPIRATORY HYGIENE

Respiratory Hygiene is a combination of measures taken to stop the spread of germs through respiratory behaviours like coughing or sneezing

## DO


- DO USE a handkerchief or a tissue to cover your face while coughing or sneezing
- DO THROW the used tissue immediately into a closed dustbin
- DO COVER your sneeze into your bent upper arm in case you are not carrying a tissue or a kerchief.
- DO WASH hands immediately after you have covered your sneeze or cough

## DO NOT

- DO NOT use other ways of covering your face like the pallu of the sari of the chunni or the gamcha
- DO NOT spit in the open, always use a spittoon or wash basin for spitting







#### CASE STUDY

Smita has gone out to buy vegetables. She has a sore throat and is often coughing without covering her face. You are in the shop when she comes and suddenly she has a fit of cough. Everyone instantly moves away from her and the shopkeeper says angrily "Don't come into my shop if you are coughing."



QUESTION 1: IF YOU WERE THERE AS A CUSTOMER; WHAT WOULD YOU HAVE DONE?

QUESTION 2: IF YOU WERE THE SHOPKEEPER, WHAT WOULD YOU HAVE DONE?

QUESTION 3: AS A HEALTH WORKER WHAT WOULD YOU ADVISE/COUNSEL?







#### **ANSWERS**

- It is good for people to move away and keep a distance. However, as a fellow customer anyone could give a polite advice to follow the correct respiratory hygiene.
- It is wrong for the shopkeeper to have shouted at Smita. This is stigmatising behaviour. Though everyone is scared, being rude is not helpful. It will just keep people away from reporting a problem if they feel discriminated against. The shopkeeper can also keep his shop infection free by wiping the counters with a disinfectant regularly.

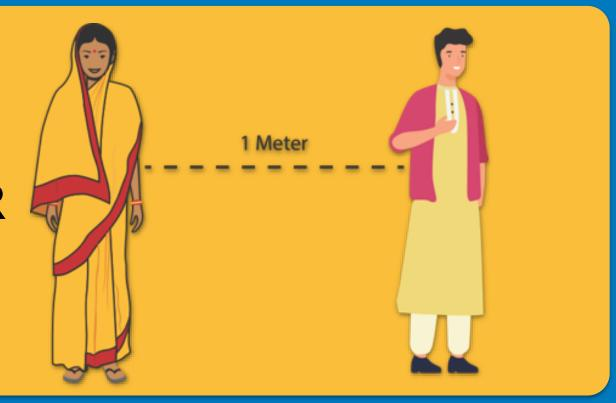
As a health worker my job will be:

- Counsel Smita that she must cover her face with a handkerchief when coughing. Suggest her to get medication at the PHC
- Counsel the shopkeeper that anyone can have a cough and it need not be coronavirus infection. However anyone can have the infection and therefore he can help by keeping a box of tissues and hand sanitizer on the counter or keep a washing station for people to wash their hand.
- Counsel people on respiratory hygiene


#### PREVENTION: SOCIAL DISTANCING

SOCIAL DISTANCING: DELIBERATELY INCREASING THE PHYSICAL SPACE BETWEEN PEOPLE TO AVOID SPREADING ILLNESS. STAYING AT LEAST ONE METER AWAY FROM OTHER PEOPLE LESSENS YOUR CHANCES OF CATCHING COVID-19.

- STAY AT HOME UNLESS ABSOLUTELY NECESSARY
- KEEP A DISTANCE OF AT LEAST ONE METER BETWEEN YOURSELF AND ANOTHER PERSON



- DO NOT HOLD EVENTS WHERE PEOPLE HAVE TO GATHER (EVEN IF IT IS A CORNER MEETING WITH THREE OR FOUR FRIENDS, OR AN EVENING CHAT ON THE CHAUPAL)
- DO NOT GO TO CROWDED PLACES LIKE MARKETS, SHOPPING, MELAS, PARTIES
- DO NOT USE PUBLIC TRANSPORT









#### PREVENTION: HIGH RISK GROUP

HIGH RISK GROUPS ARE PEOPLE WHO ARE AT A HIGHER RISK FROM SEVERE ILLNESS IF THEY
GET COVID-19. THIS INCLUDES:



PEOPLE WHO HAVE UNDERLYING MEDICAL CONDITIONS LIKE:

- -HEART DISEASE
- -DIABETES
- LUNG DISEASE
- -KIDNEY DISEASE
- ON CANCERMEDICATION



PREGNANT WOMEN (AS WE DO NOT **KNOW THE** IMPACT OF THE DISEASE ON PREGNANCY AS OF YET, IT IS BETTER TO TAKE CARE)

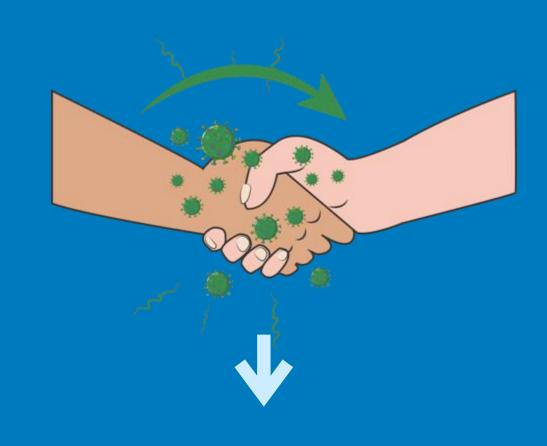







## SESSION 3

COMMUNITY SURVEILLANCE









TYPES OF CONTACTS

COMMUNITY SURVEILLANCE SoP

ADVISORY

COMMUNICATION







#### DEFINITIONS - SUSPECT/PROBABLE INFECTED PERSON

A person with acute respiratory illness (fever and at least one sign/symptom of respiratory disease (eg. Cough, shortness of breath) AND

A history of travel to or residence in a country/area or territory reporting local transmission of COVID-19 disease during the 14 days prior to symptom onset OR

A person with any acute respiratory illness AND having being in contact with a confirmed COVID-19 case in the last 14 days prior to onset of symptoms OR

A person with severe acute respiratory infection {fever and at least one sign/symptom of respiratory disease (eg., Cough, shortness of breath)} AND requiring hospitalisation AND with no other etiology that fully explains the clinical presentation OR

A case for whom testing for COVID-19 is inconclusive.

#### **DEFINITIONS - WHO IS A CONTACT**

A CONTACT IS A PERSON WHO IS INVOLVED IN ANY OF THE FOLLOWING:

- PROVIDING DIRECT CARE WITHOUT PROPER PERSONAL PROTECTIVE EQUIPMENT (PPE) FOR COVID-19 PATIENTS
- STAYING IN THE SAME CLOSE ENVIRONMENT OF A COVID-19 PATIENT (INCLUDING WORKPLACE, CLASSROOM, HOUSEHOLD, GATHERINGS).
- TRAVELING TOGETHER IN CLOSE PROXIMITY (LESS THAN 1 M) WITH A SYMPTOMATIC PERSON WHO LATER TESTED POSITIVE FOR COVID-19.







#### TYPES OF CONTACTS

#### HIGH RISK

- TOUCHED BODY FLUIDS OF THE PATIENT (RESPIRATORY TRACT SECRETIONS, BLOOD, VOMIT, SALIVA, URINE, FEACES)
- HAD DIRECT PHYSICAL CONTACT WITH THE BODY OF THE PATIENT, SHOOK HANDS, HUGGED OR TOOK CARE OF.
- TOUCHED OR CLEANED THE LINEN, CLOTHES, OR DISHES OF THE PATIENT.
- LIVED IN THE SAME HOUSEHOLD AS THE PATIENT.
- ANYONE IN CLOSE PROXIMITY (LESS THAN ONE METER) OF THE CONFIRMED CASE WITHOUT PRECAUTIONS.
- Passenger traveling in close proximity (less than one meter) for more than 6 hours with a symptomatic person who later tested positive for COVID-19.

#### LOW RISK

- SHARED THE SAME SPACE (SAME CLASS FOR SCHOOL/WORKED IN SAME ROOM/SIMILAR AND NOT HAVING A HIGH RISK EXPOSURE TO CONFIRMED OF SUSPECT CASE OF COVID-19).
- TRAVELLED IN SAME ENVIRONMENT (BUS/TRAIN/FLIGHT/ANY MODE OF TRANSIT) BUT NOT HAVING A HIGH-RISK EXPOSURE.







#### COMMUNITY BASED SURVEILLANCE

- SURVEILLANCE DONE BY VISITING THE LOCAL RESIDENCE OF THE CONTACT(S) BY HEALTH PERSONNEL TELEPHONE MAY BE USED IN CERTAIN CIRCUMSTANCES OR FOR FOLLOW-UP.
- INTRODUCE YOURSELF, EXPLAIN PURPOSE OF SURVEILLANCE, COLLECT DATA IN PRESCRIBED FORMAT.
- CONTACTS OF CONFIRMED CASES TRACED AND MONITORED FOR AT LEAST 28 DAYS AFTER THE LAST EXPOSURE TO THE CASE PATIENT FOR EVIDENCE OF COVID-19 SYMPTOMS AS PER CASE DEFINITION.
- INFORMATION ABOUT CONTACTS CAN BE OBTAINED FROM: PATIENT, HIS/HER FAMILY MEMBERS,

PERSONS AT PATIENT'S WORKPLACE OR SCHOOL ASSOCIATES, OR OTHERS WITH

KNOWLEDGE ABOUT THE PATIENT'S RECENT ACTIVITIES AND TRAVELS.

ARI SURVEILLANCE IN THE CONTAINMENT ZONE







#### ADVISORY FOR CONTACTS

#### **ASYMPTOMATIC**

- 1. Home quarantine for at least 28 days after the last exposure with the case.
- 2. Initiate self-health monitoring for development of fever or cough and maintain a list of contacts on daily basis.
- 3. Active monitoring (eg. Daily visits or telephone calls) for 28 days after the last exposure shall be done by ANM/ASHA/identified person
- 4. Direct and high-risk contacts of a confirmed case should be tested once between day 5 and day 14 of coming inn his/her contact

#### IF SYMPTOMATIC

1. If symptoms develop (fever, cough, difficulty in breathing), use mask, self-isolate and immediately inform ANM / ASHA/ the identified local health official by telephone







#### CASE SCENARIO

SUNIL IS A YOUNG MAN OF 30 YEARS. HE WORKS IN MUMBAI AS A TEACHER IN A SMALL SCHOOL AND HAS RETURNED BACK HOME FOR HOLI. SUNIL HAS BEEN CONFIRMED WITH COVID-19 AND NOW HIS FAMILY IS WORRIED.



QUESTION: WHAT WILL YOU DO?



- ENSURE THAT ALL MEMBERS IN THE FAMILY HAVE BEEN GIVEN THE ADVISE TO FOLLOW
- FOLLOW UP IF ANY HELP NEEDED
- ORGANISE FOR THE FAMILIES TO HAVE SUPPORT
  WHEN THEY ARE ON QUARANTINE FOR GETTING THEIR
  DAILY SUPPLIES LIKE GROCERIES OR VEGETABLES.
- CHECK ON HAND HYGIENE AND RESPIRATORY HYGIENE UNDERSTANDING
- CHECK IF ALL CLOTHES AND HOUSEHOLD MATERIALS USED BY CONFIRMED FAMILY MEMBER HAVE BEEN DISINFECTED.
- TALK TO THE FAMILY OFTEN EVEN IF ONLY ON THE MOBILE AND ENCOURAGE OTHER FRIENDS OF THE FAMILY TO TALK ON THE PHONE. THIS IS TO HELP THEM MANAGE THE FEELING OF BEING ISOLATED.








## SESSION 4

SUPPORTIVE PUBLIC HEALTH SERVICES: COMMUNITY HOUSEHOLDS











CREATE
SUPPORTIVE
ENVIRONMENT

HOME QUARANTINE -SELF HOME QUARANTINE-FAMILY MEMBERS

HOME CARE







#### RESPONSE AND CONTAINMENT— CREATE A SUPPORTIVE ENVIRONMENT

## TALK TO AND INVOLVE INFLUENCERS FIGHT DISCRIMINATION

- Make a list of local Influencers (Gram Pradhan, Religious
   Leaders, Teachers, any Other)
- EXPLAIN & DISCUSS THE

  SITUATION AND

  PROTOCOLS/ORDERS/NOTIFICA

  TIONS TO BE FOLLOWED AND

  SEEK THEIR SUPPORT IN

  GIVING KEY MESSAGES.
- SUPPORT ASSIGNING ROLES
   FOR COMMUNITY NETWORKS

#### PLAN COMMUNITY SUPPORT FOR HIGH RISK

- •Make a list of high risk groups in the village
- •IDENTIFY PEOPLE THEY MEET OR TALK

  TO; SHARE PREVENTIVE MEASURES

  WITH THESE PEOPLE AND REQUEST

  THEM TO KEEP COMMUNICATING THESE

  MEASURES TO THE HIGH RISK PEOPLE
- •TAKE CARE OF OLDER PEOPLE OR

  PEOPLE WITH CO MORBIDITIES LIKE

  HYPERTENSION, DIABETES, LUNG OR

  KIDNEY DISEASE.
- •TAKE CARE OF CHILDREN WHOSE

  PARENTS MAY BE IN QUARANTINE FOR

  ISSUES OF EDUCATION AND/OR CARE.

## COORDINATE WITH THE EXISTING COMMUNITY NETWORKS FOR SUPPORT

- •COORDINATE WITH THE EXISTING
  GROUPS LIKE SHGS, YOUTH
  NETWORKS, VHSNC ETC ON THE
  ROLES ASSIGNED FOR EMERGENCY
  PLANNING, DISTRIBUTION OF SERVICES
  LIKE FOOD/GROCERY DELIVERY FOR
  QUARANTINED HOUSEHOLDS, MIDDAY
  MEALS MEDICINE ETC.
- •SHARE CONTACT DETAILS OF ANM,
  ASHA, AMBULANCE, AND OTHER
  MEDICAL SUPPORT WITH THEM
- •SHARE COORDINATING DETAILS OF
  CHILD PROTECTION COMMITTEES FOR
  ADDRESSING ISSUES OF TRAUMA AND
  VIOLENCE IN CHILDREN.

### HELP DEVELOP HOUSEHOLD EMERGENCY CONTACT LIST

•ENSURE EACH HOUSEHOLD HAS A

CURRENT LIST OF EMERGENCY

CONTACTS FOR FAMILY, FRIENDS,

NEIGHBOURS, ESSENTIAL SERVICES

CONTACT NUMBERS LIKE FOOD,

MEDICINES, MEDICAL HELP.







#### ROLE OF AN INFLUENCER

QUESTION 1: IS THIS THE RIGHT THING TO DO?

QUESTION 2: WHAT WILL YOU DO AS THE LOCAL HEALTH WORKER?

- CHECK WHO CAN HELP IN INFLUENCING THE LOCAL LANDOWNERS.
- USE THE KEY INFLUENCERS IN GIVING THE COMMUNICATION ON WHAT IS COVID AND WHAT ARE THE SYMPTOMS.
- TALK TO THE DHO/MO FOR DISCUSSING THE SYMPTOMS OF COVID WITH BABULAL AND IF HE IS A CONTACT WHAT ADVISORY SHOULD BE GIVEN TO HIM

BABULAL HAS BEEN RENTING OUT HIS TRACTOR FOR THE LAST SEVERAL YEARS AND MANY KNOW HIM THE PEOPLE IN COMMUNITY. RECENTLY PEOPLE HAVE STOPPED TAKING BABAULAL'S TRACTORS ON RENT AND YOU COME TO KNOW THAT THIS IS BECAUSE BABULAL HAS BEEN HAVING SYMPTOMS OF COLD AND FLU. When you speak with Babulal he tells you THAT WHEN HE IS WALKING PEOPLE CROSS OVER ON THE OTHER SIDE OF THE STREET AND DO NOT EVEN TALK TO HIM OR HIS FAMILY MEMBERS, INCLUDING HIS CHILDREN EVEN ON THE PHONE. HE HAS DECIDED TO GO TO HIS CITY HOUSE SO HE DOES NOT HAVE TO BEAR THIS BEHAVIOUR







## HOME QUARANTINE: STAY SAFE FOR PROBABLE INFECTED PERSON RESTRICTED MOVEMENT FOR COVID-19 SUSPECTS

#### KEEP DISTANCE

- STAY IN A WELL VENTILATED SPECIFIC ROOM AND AWAY FROM OTHER PEOPLE IN YOUR HOME. RESTRICT MOVEMENT
- IF AVAILABLE, USE A SEPARATE BATHROOM

#### SEEK HEALTH CARE AND NOTIFY

• IF SUFFERING FROM COUGH OR FEVER OR BREATHING DIFFICULTY AND SUSPECTING CONTACT, WEAR A MASK, AND NOTIFY NEAREST HEALTH FACILITY / ASHA/ANM IMMEDIATELY.

#### AVOID VISITORS IN THE HOUSE

•BECAUSE IF INFECTED YOU CAN SPREAD INFECTION TO OTHERS

#### AVOID GOING TO PUBLIC AREAS

- DO NOT GO TO WORK, SCHOOL, OR PUBLIC AREAS LIKE MARKETS, CINEMAS ETC.
- AVOID USING PUBLIC TRANSPORT

#### WEAR A MASK

•WEAR A MASK CORRECTLY WHEN YOU ARE AROUND OTHER PEOPLE AND WHENEVER YOU ENTER A HEALTHCARE PROVIDER'S CLINIC









## HOME CARE: KEEP ENVIRONMENT SAFE PRECAUTIONS TO BE TAKEN BY THE HOUSEHOLD WHERE THERE IS A SUSPECTED CASE

- SUPPORT: ASSIGNED FAMILY MEMBER TO TAKE CARE OF INFECTED PERSON HELPING THEM FOLLOW DOCTOR'S INSTRUCTIONS FOR MEDICATION(S) AND CARE.
- WASH HANDS: WITH SOAP AND WATER FOR AT LEAST 40
   SECONDS OR, IF SOAP AND WATER ARE NOT AVAILABLE,
   CLEAN YOUR HANDS WITH AN ALCOHOL-BASED HAND
   SANITIZER THAT CONTAINS AT LEAST 70% ALCOHOL. WASH
   OFTEN AND ESPECIALLY AFTER TOUCHING
- CLEAN AND DISINFECT: ALL "HIGH-TOUCH" SURFACES,
   SUCH AS TABLETOPS, DOORKNOBS, BATHROOM FIXTURES,
   TOILETS, PHONES, EVERY DAY. ALSO, WIPE ANY
   SURFACES THAT MAY HAVE BLOOD, STOOL, OR BODY
   FLUIDS ON THEM. USING BLEACHING POWDER SOLUTION
   TSP OF HOUSEHOLD BLEACH IN 4 CUPS OF WATER)

WASH LAUNDRY THOROUGHLY AND AVOID SHAKING SOILED LINEN

- IMMEDIATELY REMOVE AND WASH CLOTHES OR BEDDING THAT HAVE BLOOD, STOOL, OR BODY FLUIDS ON THEM. KEEP AWAY FROM BODY.
- WASH AND DISINFECT LINEN IN WARM WATER AND SOAP, DRY IN SUN
- WASHING MACHINE: USE DISINFECTANT, SOAP, WARM WATER, DRY IN SUN
- LINEN CAN BE SOAKED IN HOT WATER AND SOAP IN A LARGE DRUM, USING A STICK TO STIR, AVOIDING SPLASHING (SOAK LINEN IN 1% CHLORINE FOR APPROXIMATELY 30 MINUTES. FINALLY, RINSE WITH CLEAN WATER AND LET LINEN DRY FULLY IN THE SUNLIGHT.
- PLACE ALL USED DISPOSABLE GLOVES, FACEMASKS, AND OTHER CONTAMINATED ITEMS IN A LINED CONTAINER BEFORE DISPOSING OF THEM WITH OTHER HOUSEHOLD WASTE.
  - NOTE: INFECTED PERSON MAY BE AMBULATORY OR BED-RIDDEN







#### HOME QUARANTINE: STAY SAFE FOR FAMILY MEMBERS

- HOUSEHOLD MEMBERS SHOULD STAY IN ANOTHER ROOM OR BE SEPARATED FROM THE PATIENT AS MUCH AS POSSIBLE.
- HOUSEHOLD MEMBERS SHOULD USE A SEPARATE BEDROOM AND BATHROOM, IF AVAILABLE.
- AVOID SHARING HOUSEHOLD ITEMS E.G. DISHES, DRINKING GLASSES, CUPS, EATING UTENSILS, TOWELS, BEDDING, OR OTHER ITEMS WITH OTHER PEOPLE AT HOME.
- WASH HAND AS OFTEN THOROUGHLY WITH SOAP AND WATER (40 SECS) OR WITH 70% ALCOHOL-BASED HAND SANITISER
- WHEN IN CONTACT WITH THE PERSON WHO IS QUARANTINED, THE FAMILY MEMBERS SHOULD WEAR A THREE LAYERED MASK AT ALL THE TIMES. DISPOSABLE MASKS ARE NEVER TO BE REUSED.
- USED MASK SHOULD BE CONSIDERED AS POTENTIALLY INFECTED. DISPOSE MASK BY SOAKING IN HOME BLEACH SOLUTION AND THEN THROWING IN A DUSTBIN.
- DO NOT LET SMALL CHILDREN PLAY WITH THE MASKS.












## SESSION 5

STIGMA AND DISCRIMINATION











WHY IS THERE STIGMA?

WHAT DOES STIGMA DO?

WHAT CAN FLW DO?







## WHAT IS STIGMA?

## IN ANY EPIDEMIC, IT IS COMMON FOR INDIVIDUALS TO FEEL STRESSED AND WORRIED BECAUSE THEY FEAR:

- FALLING ILL AND DYING
- AVOIDING APPROACHING HEALTH FACILITIES DUE TO FEAR OF BECOMING INFECTED WHILE IN CARE
- FEAR OF LOSING LIVELIHOODS, NOT BEING ABLE TO WORK DURING ISOLATION,
   AND OF BEING DISMISSED FROM WORK
- FEAR OF BEING SOCIALLY EXCLUDED/PLACED IN QUARANTINE BECAUSE OF BEING ASSOCIATED WITH THE DISEASE
- FEELING POWERLESS IN PROTECTING LOVED ONES AND FEAR OF LOSING LOVED ONES BECAUSE OF THE VIRUS OR BEING SEPARATED DURING QUARANTINE
- FEELINGS OF HELPLESSNESS, BOREDOM, LONELINESS AND DEPRESSION DUE TO BEING ISOLATED AND NOT WORKING TOWARDS CARING FOR A DEPENDENT
- STRESS IS CAUSED DUE TO THE ABOVE FEARS AND BEING TREATED AS AN OUTCASTE OR BLAMED FOR SPREADING THE DISEASE











### WHY IS THERE STIGMA?

THE LEVEL OF STIGMA ASSOCIATED WITH COVID-19 IS BASED ON THREE MAIN FACTORS:

COVID-19 IS A NEW DISEASE ABOUT WHICH MANY THINGS ARE STILL BEING DISCOVERED.

WHEN SOMETHING IS UNKNOWN PEOPLE ARE WORRIED WHICH LEADS TO FEAR

RUMOURS OR FAKE NEWS GIVE WRONG INFORMATION AND SPREADS THE FEAR.







### RECOGNISING STIGMA?

- 1. YOU ARE IN THE GROCERY SHOP. THERE ARE SEVERAL PEOPLE WHO ARE WEARING A MASK. YOU SEE BABULAL THE STORE OWNER GOING RED IN HIS FACE AS HE TRIES TO SUPPRESS A COUGH.
- 2. SUKHRAM HAS COME BACK FROM PUNE WHERE HE WORKS AS A TAXI DRIVER. THEY STAY IN A JOINT FAMILY AND YOU HAVE TAKEN HIS CONTACT HISTORY AS ADVISED BY YOUR SUPERVISOR. YOU COME TO KNOW THAT SUKHRAM'S FAMILY MEMBERS HAVE ASKED HIM TO LEAVE THE HOUSE
- 3. BEAUTY WORKS IN DELHI AS A HOUSE MAID. RECENTLY SHE HAS COME BACK AND YOU HAVE BEEN TOLD THAT BEAUTY'S EMPLOYERS HAVE ASKED HER TO LEAVE AS SHE HAD A COLD.
- 4. SURALI IS A YOUNG GIRL OF 11 YEARS. SHE AND HER 8 YEAR OLD BROTHER ARE STAYING WITH AN AUNT AS THEIR PARENTS HAVE BEEN ASKED TO GO IN FOR ISOLATION. SURALI'S AUNT KEEPS ON COMPLAINING TO YOU THAT THE CHILDREN ARE A BIG BURDEN ON THE FAMILY'S RESOURCES.

WHAT WILL YOU FEEL LIKE IF YOU WERE BABULAL, RANI, SUKHRAM, BEAUTY?

#### THE STIGMA

- BABULAL HAS SIMPLE COUGH. BUT HE IS TOO SCARED TO COUGH IN FRONT OF PEOPLE AS HE WILL LOOSE THE CUSTOMERS.
- SUKHRAM NEEDS FAMILY SUPPORT TO HELP HIM STAY IN ISOLATION. IF EVERYONE TAKES PROPER PRECAUTIONS THE INFECTION NEED NOT SPREAD.
- BEAUTY HAS A SEASONAL COLD BUT SHE HAS BEEN ASKED TO LEAVE BY HER EMPLOYERS.
- SURALI AND HER BROTHER ARE TWO SMALL CHILDREN WHO NEED TO BE SUPPORTED AND THIS KIND OF INCIDENCE CAN CAUSE MENTAL STRESS EVEN IN THE FUTURE. CPC SHOULD BE APPROACHED FOR APPROPRIATE MEASURES FOR HELPING CHILDREN IN DIFFICULT SITUATIONS







## WHAT DOES STIGMA DO?



MAKES PEOPLE HIDE THEIR PROBLEMS





KEEPS PEOPLE AWAY
FROM ACCESSING
HEALTH SERVICES AND
SEEKING HELP



DISCOURAGES THEM & MAY AT TIMES PREVENT THEM FROM ADOPTING HEALTHY BEHAVIOURS







### WHAT CAN THE FLW DO?



#### AS A HEALTH WORKER, YOU CAN:

- SENSITIZE PEOPLE AND HELP THEM TO UNDERSTAND THAT IT IS A SIMPLE INFECTION AND 80% OF THE CASES ARE MILD CASES.
- COVID-19 CAN HAPPEN TO ANYONE, SPEAK TO PEOPLE, BE AVAILABLE TO LISTEN TO HOW THEY FEEL
- ADVISE PEOPLE TO ENGAGE IN RELAXING ACTIVITIES LIKE INDOOR GAMES, READING, GARDENING, HOME-CLEANING, ETC.
- ASK PEOPLE TO STAY AWAY FROM WATCHING NEGATIVE THINGS ON THE TV AND ALSO FAKE NEWS
- ENGAGE COMMUNITY INFLUENCERS, SHARE CORRECT INFORMATION ON COVID-19 WITH THEM. BRIEF THEM ON SPECIFIC SUPPORT REQUIRED BY YOU. GUIDE WHATSAPP GROUPS TO HELP IN GIVING HOPE AND POSITIVE NEWS TO HELP PEOPLE HANDLE STRESS.
- PUBLICLY, USE TERMS LIKE PEOPLE WHO HAVE COVID-19 INSTEAD OF "COVID-19 CASES" OR "VICTIMS". SIMILARLY, USE TERMS
  LIKE PEOPLE WHO MAY HAVE COVID-19 INSTEAD OF "SUSPECTED CASES"
- EMPHASIZE THAT MOST PEOPLE DO RECOVER FROM COVID-19, AMPLIFY THE GOOD NEWS ABOUT LOCAL PEOPLE. WHO HAVE RECOVERED FROM COVID-19? WHO HAVE SUPPORTED A LOVED ONE THROUGH RECOVERY?
- MAKE SPECIAL EFFORTS TO REACH OUT TO HIGH RISK GROUPS INCLUDING SENIOR CITIZENS AND YOUNGER CHILDREN.







## CASE FROM PIPLI: WHAT CAN FLW DO?

Suresh was under home quarantine when his wife, developed labour pains and had to be taken to the hospital for delivery. The ASHA assured Suresh that his wife will be taken care of while he should remain isolated within the house as advised. The ASHA called her neighbour Seema and requested her to send food for Suresh. She reminded Seema to take the precautions while giving food. She then called the convener of local mothers' group and a member of village health and nutrition committee (VHSNC) member and apprised both of them of the situation requesting them to arrange for Suresh's food and home-care requirements. The VHSNC member requested village youth group members to do the needful for Suresh at-least for next 72 hours till his wife returns.

- 1. What are the positive actions taken by ASHA?

  ASHA has proactively formed community support groups and planned in case of emergency
- 2. What should be done?

  She informed her neighbour to give food
- 3. Which groups and /or people were involved by ASHA to provide supportive environment? The neighbours, VHSNC (who in turn involved the Youth Groups) and Adolescent Girls groups
- 4. If you were in place of ASHA, what would you have done additionally?







## SESSION 6

COMMUNICATION, PERSONAL SAFETY FOR HEALTH/ICDS PERSONNEL











HOW TO COMMUNICATE?

MASK MANAGEMENT

**PRECAUTIONS** 







## WHAT TO COMMUNICATE AND COMMUNICATION PLATFORMS

HAND HYGIENE

RESPIRATORY HYGIENE

SOCIAL DISTANCING

HOME CARE & HOME QUARANTINE

MONITORING SYMPTOMS







- SHARE MOBISODES
- DISPLAY IEC
   MATERIALS AT
   APPROPRIATE
   PLACES
- USE ESSENTIAL
   SERVICES (LIKE
   GARBAGE
   COLLECTION VANS,
   MILK SUPPLY, ETC.)
   FOR MIKING
- SHARE WHATSAPP MESSAGES ON GROUPS
- USE POCKET BOOK
   FOR GIVING KEY
   MESSAGES







### COMMUNICATION: HOW?

- ALWAYS BE POLITE. ANYONE CAN GET THE INFECTION, ANYWHERE. DO NOT DISCRIMINATE, SHOUT, OR USE RUDE LANGUAGE.
- TELL PEOPLE ABOUT THE PURPOSE OF YOUR VISIT AND WHAT YOU WILL DO WITH THE ANSWERS YOU ARE SEEKING. SAY THAT THIS IS THE SUPPORT THAT THE GOVERNMENT IS GIVING ALL CITIZENS.
- GATHER ACCURATE INFORMATION FROM THE PATIENT: THEIR NAME, DATE OF BIRTH, TRAVEL HISTORY, LIST OF SYMPTOMS, RECORD AND COMMUNICATE AS PER THE SURVEILLANCE FORMAT. WRITE THE INFORMATION CLEARLY
- BE AWARE THAT SUSPECTED AND CONFIRMED CASES, AND ANY VISITORS ACCOMPANYING THEM, MAY BE STRESSED OR AFRAID. SO, THE MOST IMPORTANT THING YOU CAN DO IS TO LISTEN CAREFULLY TO QUESTIONS AND CONCERNS.
- WHEN YOU MEET PEOPLE, AVOID TOUCHING OR DIRECT PHYSICAL CONTACT. THIS IS TRUE FOR PASSING ON INFECTION EITHER WAY. MAINTAIN DISTANCE OF MORE THAN 1 METER WHEN YOU INTERACT.
- IT IS BETTER TO SIT IN THE OPEN AND SPEAK WITH THE FAMILY MEMBERS IF SPACE AND SITUATION ALLOWS.
- ASK QUESTIONS AND GET VERY SPECIFIC ANSWERS. WHEN YOU ARE WRITING, MAKE SURE YOUR WRITING IS CLEAR AND COMPLETE INFORMATION (ADDRESSES, NAMES, CONTACT NUMBERS) IS WRITTEN LEGIBLY.
- CHECK IF PEOPLE HAVE UNDERSTOOD YOUR MESSAGE BY ASKING THEM TO REPEAT WHAT YOU HAVE TOLD.
- IF THERE ARE QUESTIONS AND YOU HAVE THE ANSWERS, YOU MUST SHARE THIS WITH THE COMMUNITY MEMBER.

  HOWEVER IF YOU DO NOT HAVE THE ANSWER, DO NOT HESITATE TO SAY SO. A LOT IS STILL UNKNOWN ABOUT COVID-19







#### MASK MANAGEMENT





#### **USE A MASK IF AND ONLY WHEN:**

- YOU DEVELOP FEVER, COUGH OR DIFFICULTY IN BREATHING
- YOU VISIT A HEALTH CARE FACILITY.
- YOU ARE CARING FOR AN ILL PERSON
- WHEN CONTACT TRACING









#### **USE A MASK CORRECTLY:**

- UNFOLD PLEATS, FACING DOWN, PLACE OVER NOSE, MOUTH AND CHIN.
- FIT NOSE PIECE OVER NOSE-BRIDGE. TIE STRINGS UPPER STRING TIED TOP OF HEAD ABOVE EARS LOWER STRING AT THE BACK OF THE NECK.
- LEAVE NO GAPS ON EITHER SIDE OF THE MASK, ADJUST TO FIT.
- DO NOT PULL THE MASK DOWN OR HANG FROM THE NECK
- AVOID TOUCHING THE MASK WHILE IN USE.
- REPLACE MASKS WITH A NEW CLEAN, DRY MASK AS SOON AS THEY BECOME DAMP/HUMID, 6 -8 HOURS

#### REMOVING AND DISPOSING THE MASK

- DO NOT RE-USE SINGLE-USE MASKS
- DO NOT TOUCH OTHER SURFACES OF THE MASK WHILE REMOVING.
- TO REMOVE MASK FIRST UNTIE THE STRING BELOW AND THEN THE STRING ABOVE AND HANDLE THE MASK USING THE UPPER STRINGS. OTHER SURFACES MAY BE POTENTIALLY CONTAMINATED
- REMOVE THE MASK BY USING APPROPRIATE TECHNIQUE (I.E. DO NOT TOUCH THE FRONT BUT REMOVE THE LACE FROM BEHIND)
- AFTER REMOVAL OR WHENEVER YOU INADVERTENTLY TOUCH A USED MASK, CLEAN HANDS BY USING A 70% ALCOHOL-BASED HAND RUB OR SOAP AND WATER FOR 40 SECS.
- DISCARD SINGLE-USE MASKS AFTER EACH USE AND DISPOSE OF THEM IMMEDIATELY UPON REMOVAL

### PRECAUTION AND SAFETY MEASURE FOR FLW





#### WHEN MOVING AROUND THE COMMUNITY

- MAINTAIN DISTANCE OF AT LEAST 1 METER FROM PEOPLE WHEN YOU ARE COMMUNICATING
- USE A THREE LAYERED MASK TO COVER YOUR FACE. MAKE SURE IT IS PROPERLY WORN.(WHILE CONTACT TRACING)
- AVOID TOUCHING YOUR FACE (EYES, NOSE, MOUTH)
  AT ALL TIMES
- WASH YOUR HANDS WITH SOAP AND WATER FREQUENTLY, OR USE ALCOHOL BASED HAND-RUB
- AVOID TOUCHING OR DIRECT PHYSICAL CONTACT





#### IMMEDIATELY ON REACHING HOME

- CAREFULLY REMOVE AND DISPOSE OFF YOUR FACE MASK BY SOAKING IN BLEACH SOLUTION AND THEN THROWING IT IN A COVERED DUSTBIN. (SEE: MASK MANAGEMENT).
- WASH YOUR HANDS WITH SOAP AND WATER OR ALCOHOL BASED HAND-SANITISER BEFORE YOU TOUCH ANYTHING ELSE.
- WIPE DOWN WHAT YOU HAVE CARRIED LIKE YOUR PURSE AND MOBILE WITH HOME BASED DISINFECTANT (4 TSPS OF HOUSEHOLD BLEACH IN 4 CUPS OF WATER)
- IF YOU GET ANY SYMPTOMS LIKE FEVER, COUGH OR DIFFICULTY IN BREATHING REPORT TO THE NEAREST GOVERNMENT FACILITY OR DISTRICT SURVEILLANCE OFFICER IMMEDIATELY.







#### MYTHS & FACTS

STATEMENT: WITH THE SUMMERS COMING UP, THE CORONAVIRUS WILL BE KILLED

FACT: COVID-19 HAS BEEN DETECTED IN ALL AREAS, INCLUDING AREAS WITH HOT AND HUMID WEATHER. THE BEST WAY TO PROTECT YOURSELF AGAINST COVID-19 IS BY FREQUENTLY WASHING YOUR HANDS WITH SOAP AND WATER, COVERING YOUR COUGHS AND SNEEZES AND AVOIDING CROWDED PLACES.

STATEMENT: HAVING A BATH WITH HOT WATER WILL KILL THE VIRUS

FACT: THE VIRUS LIVES INSIDE THE BODY WHERE THE TEMPERATURE IS MAINTAINED AT 37°C AND IS NOT AFFECTED BY A HOT WATER BATH THAT YOU HAVE.

STATEMENT: GETTING THE PNEUMONIA VACCINE WILL PROTECT YOU AGAINST THE VIRUS

FACT: WHILE VACCINES FOR PNEUMONIA WILL CERTAINLY PROTECT YOU AGAINST OTHER ORGANISMS THAT CAUSE PNEUMONIA, THE VACCINE FOR NOVEL CORONAVIRUS IS UNDER DEVELOPMENT.

STATEMENT: SPRAYING ALCOHOL OR DISINFECTANT OVER YOUR BODY CAN PREVENT INFECTION

FACT: SPRAYING WITH ALCOHOL OR SANITISER ON CLOTHES AND BODY WILL NOT PREVENT YOU FROM GETTING INFECTION. INFECTION SPREADS WHEN THE VIRUS ENTERS THE BODY THROUGH NOSE OR MOUTH. CLEANING AND WIPING HANDS WITH ALCOHOL IS TO PREVENT THE GERM FROM ENTERING YOUR SYSTEM THROUGH INFECTED HANDS WHEN YOU TOUCH YOUR MOUTH OR YOU EAT FOOD WITH INFECTED HANDS.

STATEMENT: REGULARLY RINSING THE NOSE WITH SALINE WILL PREVENT THE INFECTION

FACT: RINSING NOSE WITH SALINE HAS IN FEW CASES HELPED IN CONTAINING COMMON COLD, BUT HAS NO EVIDENCE TO SUGGEST IT IS EFFECTIVE AGAINST THE NOVEL CORONAVIRUS INFECTION







#### MYTHS & FACTS

STATEMENT: CORONAVIRUS CAN BE PASSED THROUGH CHICKEN AND MEAT

FACT: NO! THERE IS NO SUCH EVIDENCE OF CORONAVIRUS SPREADING THROUGH MEAT AND POULTRY PRODUCTS. HOWEVER IT IS ALWAYS ADVISED TO HAVE PROPERLY COOKED MEAT AND CHICKEN.

STATEMENT: A PERSON WITH CORONAVIRUS CAN RECOVER FULLY AND BE NO MORE INFECTIOUS.

FACT: 80% OF THE PEOPLE HAVE RECOVERED FROM THE DISEASE WITHOUT NEEDING SPECIAL TREATMENT. BUT INFORMATION ON THE VIRUS TREATMENT IS STILL BEING RESEARCHED

STATEMENT: EATING RAW GARLIC, SESAME SEEDS WILL PROTECT YOU AGAINST THE VIRUS

FACT: GARLIC IS A HEALTHY FOOD THAT HAS OTHER BENEFITS BUT DOES NOT PROTECT YOU AGAINST THE CORONAVIRUS.

STATEMENT: THE VIRUS CAN DIE EASILY ONCE IT IS OUT OF THE BODY

FACT: WE DO NOT KNOW ABOUT THIS PARTICULAR VIRUS AS OF NOW. SIMILAR VIRUSES (SARS, MERS) SURVIVE FROM 8 TO 24 HOURS DEPENDING ON TYPES OF SURFACES.

STATEMENT: YOU CAN GET COVID-19 THROUGH MOSQUITO BITES

FACT: THE CORONAVIRUS CANNOT BE SPREAD THROUGH THE BITE OF A MOSQUITO. IT IS SPREAD THOROUGH DROPLETS SPREAD WHEN AN INFECTED PERSON SNEEZES OR COUGHS









CORRECT INFORMATION AND BEHAVIOURS IS THE WAY TO DEFEAT THE INFECTION.

LET'S PLAY THE GAME TO UNCOVER THE VIRUS AND TACKLE IT THROUGH OUR INFORMATION

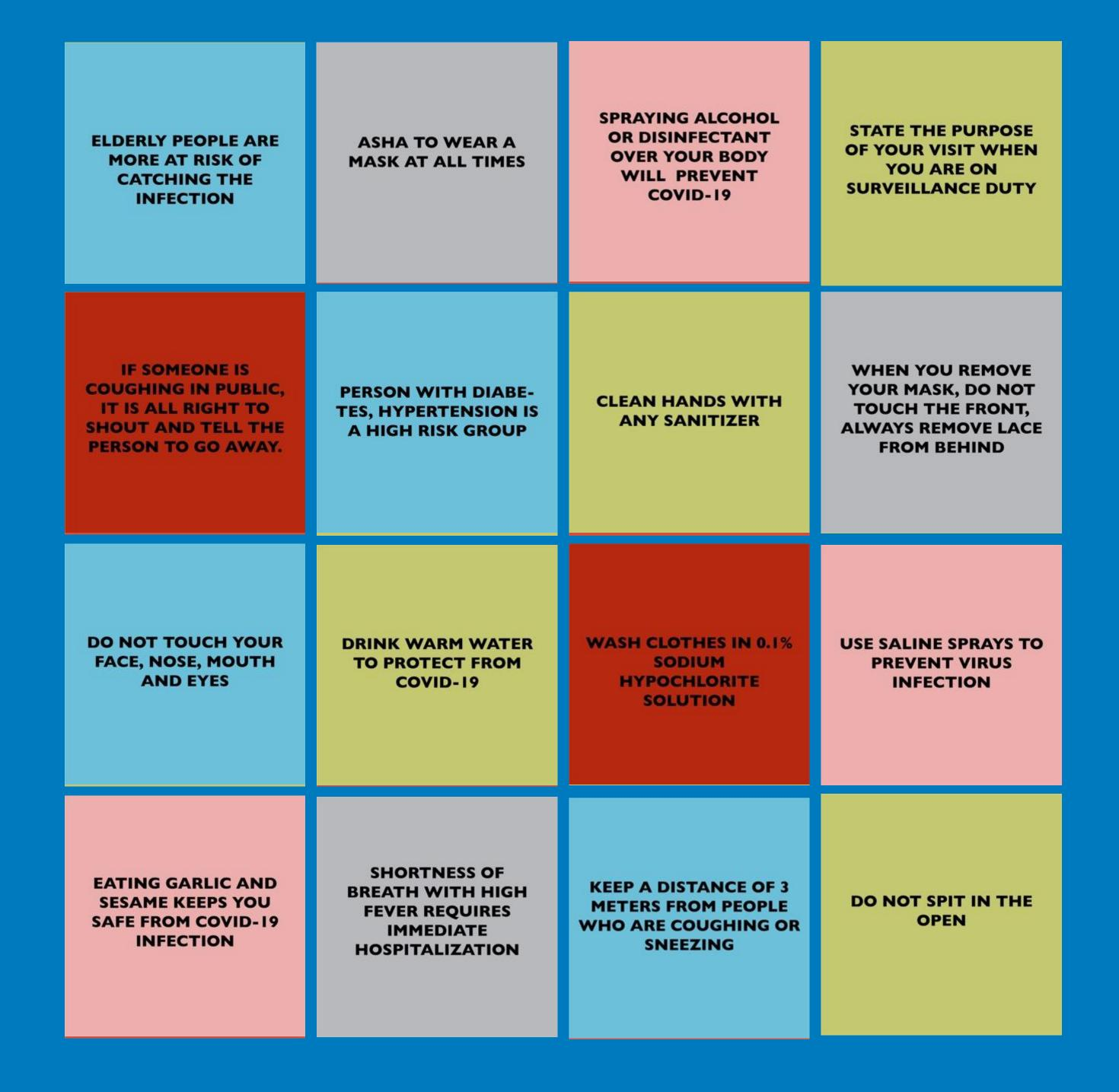
LET'S PLAY A RECAP GAME: IN EACH SQUARE YOU WILL FIND A
STATEMENT,
LET'S HEAR YOUR ANSWER.







# LET'S HEAR YOUR ANSWERS.









## SESSION 7

How to meet special communication needs in urban areas

ACTIVATING SUPPORT SAFE PRACTICES

STIGMA AND DISCRIMINATION







#### **ACTIVATING SUPPORT**

Community support should involve key stakeholders identified in the area and trained to given safe inputs and support

## ADVISE COMMUNITY MEMBERS TO

- Volunteer for supporting the Community help-desk set up by local municipality
- Support the task of distributing masks in the community, ensuring that they are given to those who most require. Mask management to be taught while distribution
- Community representative to ensure that community cleaning and disinfection drive to be taken up regularly by the Municipal corporation
- Give information through local political and religious leaders involvement
- Give information out through common essential services like garbage vans, milk supply van etc.
- Free distribution of bleach/sodium hypochlorite solution and use of the disinfectant to be planned in the community







#### **ACTIVATING SUPPORT**

Remember urban areas are densely populated with limited health staff. You need to develop community support to keep everyone and yourself safe.

- Identify the high risk groups in the community and help them to isolate themselves to protect them from getting infected
- Be in touch with the government services to organise to get the midday meals delivered to the children's homes.
- Get key influencers who can help you with vigilance and tracking people who may possibly be infected and report it for referral.
- Community level cadre to be trained to ensure compliance of protocols during lock down period
- Community level structure to be identified to transform into quarantine facilities







#### PRACTICING SAFE BEHAVIOURS

Remember many daily wage / unorganized sector workers with severe economic hardship would go to work despite restrictions increasing their vulnerability

Reach out to specific group of people such as labourers, housemaids, shelter home migrants and daily wage workers and advise them to follow:

- Frequent handwashing with soap and water for 40 seconds especially after coming from outside, before eating food and after going to toilet.
- Change clothes and if possible wash oneself using soap after coming from outside. Avoid touching eyes, nose and mouth.
- Avoid spitting in open places and use only a wash basin or spittoon
- Maintain a distance of minimum 1 meter from others
- Contact community help-desk/ health facility if they develop fever, cough or difficulty in breathing or need any information







### Stigma and Discrimination

Remember urban areas are densely populated with limited health staff. You need to develop community support to keep everyone and yourself safe.

#### Resident Welfare Associations

- 1. Many of the societies have stopped maids and other helpers from entering. While this is correct as this will keep people at home, the way of managing this distancing is stigmatizing
- 2. Words like "They will bring this disease to us" "The disease will spread because of them" etc are stigmatizing
- 3. Work with the local influencers and key decisionmakers of the area to sensitise people
- 4. Use the mass media clips to sensitise
- 5. Use government orders to show why housing societies should not discriminate against the working class like car cleaners, maids etc.





